# LIGHTING

MICHAEL AMINI®



### MICHAEL AMINI®

### CONTEMPORARY

The Michael Amini collection of contemporary overhead lighting provides an assortment of elegant, customizable designs for the modern home.

- High-quality materials, including glass, crystal and metal, are used across the range of selections
- Crystal cut prisms and pedagogues are engineered to optimize LED light projection
- All options have adjustable height capabilities for different style configurations
- · Components are pre-wired for easy assembly
- Chandeliers have either a dimmer switch or a remote control dimming system
- Chandelier parts are packaged and protected with foam reinforced cartons
- · All selections are ETL certified
- · All light bulbs are included
- \* Photos are not to scale







### **ASTEROIDS**

Crafted with stunning layers and balance, Asteroids is the true luxury chandelier. Two rings of double walled cut glass tilt and intersect, leveled with a horizontal ring below. This piece features dimmable LED lights and adjustable cables.

#### A. ASTEROIDS LED CHANDELIER, LARGE

LT-CH801

Dimensions: 9" h x 41" w x 23 3/4" d

Ring 1: 41" wide

Ring 2: 30" wide

Ring 3: 20" wide

Net Weight: 37.5 lbs

Light Bulb Type: LED Cables Included: 5 ft 10 in B. ASTEROIDS LED CHANDELIER, MEDIUM LT-CH808

LI-CH808

Dimensions: 6" h x 32" dia

Ring 1: 32" wide

Ring 2: 24" wide

Ring 3: 16" wide Net Weight: 55 lbs

Light Bulb Type: LED

Cables Included: 6 ft 1 in

#### C. ASTEROIDS LED CHANDELIER, SMALL

LT-CH806

Dimensions: 13" h x 24" dia


Ring 1: 24" wide

Ring 2: 18" wide Ring 3: 10" wide

Net Weight: 26.5 lbs

Light Bulb Type: LED

Cables Included: 5 ft 6 in









## **BAGUETTE**

With a dark backing and stunning mosaic of clear crystals and stainless steel in chrome, this chandelier is perfect for smaller spaces, intimate settings, and as a dazzling accent.



#### **BAGUETTE 6 LIGHT CHANDELIER**

LT-CH967-6CLR

Dimensions: 10 1/2" h x 15 3/4" dia

Net Weight: 19 lbs Number of Lights: 6 Light Bulb Type: E12 Chain Included: 3 ft



#### **BAGUETTE 8 LIGHT CHANDELIER**

LT-CH968-8CLR

Dimensions: 10 1/2" h x 23 3/4 " dia

Net Weight: 31 lbs Number of Lights: 8 Light Bulb Type: E12 Chain Included: 3 ft



#### **BAGUETTE 12 LIGHT CHANDELIER**

LT-CH969-12CLR

Dimensions: 10 1/2" h x 31 1/2" dia

Net Weight: 44 lbs Number of Lights: 12 Light Bulb Type: E12 Chain Included: 3 ft





### **CHIMES**

This waterfall chandelier is layered with clear glass and chimes in either gold or silver, offering a soft, even glow. Crowned with a ring of crystal, Chimes is the perfect embodiment of modern luxury.













### A. CHIMES 10 LIGHT GOLD CHANDELIER (2 PC SET)

LT-CH958-10GLD
Dimensions: 23" h x 18 1/2" dia
Net Weight: 54.3 lbs
Number of Lights: 10
Light Bulb Type: E12
Chain Included: 3 ft

#### B. CHIMES 10 LIGHT SILVER CHANDELIER (2 PC SET)

LT-CH958-10SVL
Dimensions: 23" h x 18 1/2" dia
Net Weight: 54.3 lbs
Number of Lights: 10
Light Bulb Type: E12
Chain Included: 3 ft

### C. CHIMES 15 LIGHT GOLD CHANDELIER (2 PC SET)

LT-CH959-15GLD

Dimensions: 28 3/4" h x 23" dia

Net Weight: 75.9 lbs

Number of Lights: 15

Light Bulb Type: E12

Chain Included: 3 ft

#### D. CHIMES 15 LIGHT SILVER CHANDELIER (2 PC SET)

LT-CH959-15SVL
Dimensions: 28 3/4" h x 23" dia
Net Weight: 75.9 lbs
Number of Lights: 15
Light Bulb Type: E12
Chain Included: 3 ft

### E. CHIMES 18 LIGHT GOLD CHANDELIER (2 PC SET)

LT-CH960-18GLD
Dimensions: 32 1/2" h x 27 3/4" dia
Net Weight: 95.6 lbs
Number of Lights: 18
Light Bulb Type: E12
Chain Included: 3 ft

#### F. CHIMES 18 LIGHT SILVER CHANDELIER (2 PC SET)

LT-CH960-18SVL Dimensions: 32 1/2" h x 27 3/4" dia Net Weight: 95.6 lbs Number of Lights: 18 Light Bulb Type: E12 Chain Included: 3 ft



### **CROSSOVER**

Dynamic and modern, the Crossover chandelier is styled with two tilted intersecting rings of double walled cut glass with dimmable LED lights, suspended from adjustable cables.



#### CROSSOVER LED CHANDELIER, LARGE

LT-CH802

Dimensions: 7" h x 41" w x 23 3/4" d

Ring 1: 41" wide

Ring 2: 30" wide

Net Weight: 51.8 lbs

Light Bulb Type: LED

Cables Included: 4 ft 4 in



#### **CROSSOVER LED CHANDELIER, SMALL**

LT-CH800

Dimensions: 7" h x 32" w x 16 1/2" d

Ring 1: 32" wide

Ring 2: 22" wide

Net Weight: 22 lbs

Light Bulb Type: LED

Cables Included: 4 ft 4 in

### CRYSTAL SPRING

Bring a dynamic atmosphere into any room with the Crystal Spring chandelier. With a stunning spiral of double walled cut glass, dimmable LED lights, and adjustable cables, your home just got an instant upgrade.

#### **CRYSTAL SPRING LED CHANDELIER**

LT-CH812

Dimensions: 39 1/2" h x 26" dia

Net Weight: 24.3 lbs Light Bulb Type: LED Cables Included: 2 ft 3 in





### **ECLIPSE**

With delicate clear crystals, LED lighting and a striking iron dome, this chandelier strings luxurious and industrial details together.



#### **ECLIPSE 9 LIGHT LED CHANDELIER**

LT-CH949-9BLK

Dimensions: 16 3/4" h x 15 3/4" dia

Net Weight: 13 lbs Number of Lights: 9 Light Bulb Type: G4 Chain Included: 3 ft



#### **ECLIPSE 12 LIGHT LED CHANDELIER**

LT-CH950-12BLK

Dimensions: 23" h x 23 3/4 " dia

Net Weight: 31 lbs Number of Lights: 12 Light Bulb Type: G4 Chain Included: 3 ft





### **ENTERPRISE**

Contemporary and glamorous all at once, Enterprise showcases 2 layered rectangular pieces of double walled cut glass with dimmable LED lights, suspended from adjustable cables.

#### **ENTERPRISE LED CHANDELIER**

LT-CH805

Dimensions: 9" h x 35" w x 20 1/2" d

Rectangle 1: 35" wide

Rectangle 2: 20" wide

Net Weight: 37 lbs Light Bulb Type: LED Cables Included: 4 ft 2 in



### **FACETS**

Designed with a collage of crystal on stainless steel, this glamorous chandelier offers a dramatic centerpiece to your modern room.



#### **FACETS 6 LIGHT CHANDELIER**

LT-CH964-6CLR

Dimensions: 11 3/4" h x 13 3/4" dia

Net Weight: 18 lbs Number of Lights: 6 Light Bulb Type: E12 Chain Included: 3 ft



#### **FACETS 9 LIGHT CHANDELIER**

LT-CH965-9CLR

Dimensions: 11 3/4" h x 20 3/4 " dia

Net Weight: 29 lbs Number of Lights: 9 Light Bulb Type: E12 Chain Included: 3 ft




#### **FACETS 12 LIGHT CHANDELIER**

LT-CH966-12CLR

Dimensions: 11 3/4" h x 27 3/4" dia

Net Weight: 43 lbs Number of Lights: 12 Light Bulb Type: E12 Chain Included: 3 ft





## **GALAXY**

Create movement in your home with the Galaxy chandelier. 6 rings of double walled cut glass cascade in alternating sizes on adjustable cables, illuminated by dimmable LED lights.

#### **GALAXY LED CHANDELIER**

LT-CH809

Dimensions: 49" h x 20" dia

Ring 1: 10" wide

Ring 2: 20" wide

Ring 3: 10" wide

Ring 4: 20" wide

Ring 5: 10" wide Ring 6: 10" wide

Net Weight: 37.5 lbs

Light Bulb Type: LED

Cables Included: 5 ft 9 in





### **HEMISPHERES**

Living spaces revolve around light, a quality this modern centerpiece embodies. Presented with 8 lights, Hemispheres features offset stainless steel metal loops and a captivating art deco design.



#### **HEMISPHERES 8 LIGHT CHANDELIER, GOLD**

LT-CH702-8GLD

Dimensions: 25 3/4" h x 27 3/4" dia

Net Weight: 40 lbs Number of Lights: 8 Light Bulb Type: E12 Chain Included: 3 ft



#### HEMISPHERES 8 LIGHT CHANDELIER, SILVER

LT-CH703-8SVR

Dimensions: 25 3/4" h x 27 3/4" dia

Net Weight: 40 lbs Number of Lights: 8 Light Bulb Type: E12 Chain Included: 3 ft

### **INTERSTELLAR**

A true centerpiece for the modern home, Interstellar showcases 7 rings of double walled cut glass tilted gently on adjustable cables, all illuminated by dimmable LED lights.

#### **INTERSTELLAR LED CHANDELIER**

LT-CH807

Dimensions: 61" h x 32" dia

Ring 1: 32" wide

Ring 2: 28" wide

Ring 3: 24" wide

Ring 4: 20" wide


Ring 5: 16" wide

Ring 6: 12" wide Ring 7: 8" wide

Net Weight: 86 lbs

Light Bulb Type: LED

Cables Included: 6 ft 5 in







# LOOPS

Perfect for dining rooms and contemporary spaces, the Loops chandelier brings the touch of modern glam you're looking for. This piece is made with double walled cut glass, dimmable LED lights, and adjustable cables for a flawlessly customizable experience.

#### LOOPS LED CHANDELIER

LT-CH811

Dimensions: 12" h x 31 1/2" w x 12" d

Net Weight: 26.5 lbs

Light Bulb Type: LED

Cables Included: 3 ft 11 in



## OCTAVIOUS

Clean and fluted, this chic chandelier features a round of clear glass, LED lighting, and an artful design that complements both casual and rich atmospheres.



#### **OCTAVIOUS 6 LIGHT CHANDELIER**

LT-CH961-6CLR

Dimensions: 14" h x 22" dia Net Weight: 38.3 lbs

Number of Lights: 6 Light Bulb Type: G9 Cables Included: 3 ft



#### **OCTAVIOUS 8 LIGHT CHANDELIER**

LT-CH962-8CLR

Dimensions: 15 3/4" h x 31 3/4" dia

Net Weight: 68.3 lbs Number of Lights: 8 Light Bulb Type: G9 Cables Included: 3 ft




#### **OCTAVIOUS RECTANGULAR 6 LIGHT CHANDELIER**

LT-CH963-6CLR

Dimensions: 15 3/4" h x 6 3/4" w x 45 1/2" L

Net Weight: 70.1 lbs Number of Lights: 6 Light Bulb Type: G9 Cables Included: 3 ft





### **PLANETARY**

With LED lighting, metal orbits and suspended glass, planetary offers a stunning architectural style and sophistication to the contemporary homes.

#### A. PLANETARY LED CHANDELIER, LARGE

LT-CH810L

Dimensions: 31 1/2" h x 31 1/2" dia

Net Weight: 14.3 lbs Light Type: LED

Light Strips Included: Yes

Cables Included: 3 ft 11 in

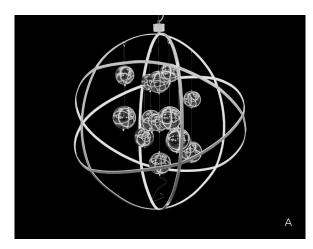
#### **B. PLANETARY LED CHANDELIER, SMALL**

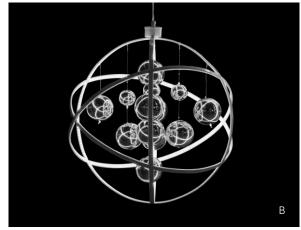
LT-CH810S

Dimensions: 23 3/4" h x 23 3/4" dia

Net Weight: 11 lbs Light Type: LED

Light Strips Included: Yes Cablesv Included: 4 ft 7 in





# SOLAR HOOPS

Make a contemporary statement with the Solar Hoops chandelier. 5 hoop rings of double walled cut glass hang vertically on adjustable cables, set with dimmable LED lights.

#### A. SOLAR HOOPS LED CHANDELIER, LARGE

LT-CH803

Dimensions: 28" h x 39 1/2" w x 18" d

Ring 1: 11" tall

Ring 2: 22" tall

Ring 3: 28" tall

Ring 4: 22" tall

Ring 5: 11" tall

Net Weight: 37.5 lbs

vet vveignt. 37.5 ibs

Cables Included: 4 ft 3 in

#### **B. SOLAR HOOPS LED CHANDELIER, SMALL**

LT-CH804

Dimensions: 20" h x 27 1/2" w x 13" d

Ring 1: 10" tall Ring 2: 15" tall

Ring 3: 20" tall

Ring 4: 15" tall

Ring 5: 10" tall

Net Weight: 24.3 lbs

Cables Included: 4 ft 11 in









### MICHAEL AMINI®

### **TRADITIONAL**

The Michael Amini collection of traditional overhead lighting features an array of crystal, glass and candle-lit options for the classical home.

- High-quality materials, including glass, crystal, acrylic and metal, are used across the range of selections
- Crystal cut prisms and pedagogues, chains and beads are engineered to optimize light projection
- Select chandeliers feature traditional candle lamps
- Select components, such as the chandelier arms, are pre-wired for easy assembly
- All selections are UL certified and rated for maximum 25 Watt standard bulbs
- E12-15 watt bulbs are included with all selections
- 3 foot chain with cloth sleeve is included in all selections, and additional chains can be purchased for extended chandelier hanging
- \* Photos are not to scale



### **AUTUMN**

Design with organic shapes in mind! The Autumn chandelier set features frosted glass leaves, gently curled edges, silver accents, and a whimsical style guaranteed to light up any home.



#### **AUTUMN 21 LIGHT CHANDELIER**

LT-CH970-21CLR

Dimensions: 20 1/2" h x 30 1/2" dia

Net Weight: 64 lbs Number of Lights: 21 Light Bulb Type: E12 x 15w Chain Included: 3 ft



#### **AUTUMN 13 LIGHT CHANDELIER**

LT-CH971-13CLR

Dimensions: 17 3/4" h x 20" dia

Net Weight: 39 lbs Number of Lights: 13 Light Bulb Type: E12 x 15w Chain Included: 3 ft



#### **AUTUMN RECTANGULAR LIGHT CHANDELIER**

LT-CH972-12CLR

Dimensions: 13" h x 39 1/2" w x 15 3/4" d

Net Weight: 42 lbs Number of Lights: 12 Light Bulb Type: E12 x 15w Chain Included: 3 ft

## **BURITI**

Smoky tones and silver accents make for a captivating chandelier with Buriti. Etched glass candle dishes, acrylic beading, and crystal drops finish this piece with a traditional style and elegance to last generations.



#### **BURITI 10 LIGHT CHANDELIER**

LT-CH939-10CGN
Dimensions: 16 1/2" h x 27 1/4 " dia
Net Weight: 29 lbs
Number of Lights: 10
Light Bulb Type: E12 x 15w
Chain Included: 3 ft





### **CHAMBORD**

With clear glass and an array of candlesticks, Chambord's acrylic beading and crystal drops offer a classically glamorous piece made for the elegant home.



#### **CHAMBORD 19 LIGHT CHANDELIER**

LT-CH903-19CLR

Dimensions: 32 3/4" h x 37 1/2" dia

Net Weight: 70 lbs

Number of Lights: 19

Light Bulb Type: E12 x 15w

Chain Included: 3 ft



#### **CHAMBORD 25 LIGHT CHANDELIER**

LT-CH904-25CLR

Dimensions: 33 3/4" h x 41 1/2" dia

Net Weight: 90 lbs Number of Lights: 25 Light Bulb Type: E12 x 15w Chain Included: 3 ft



#### **CHAMBORD 37 LIGHT CHANDELIER**

LT-CH917-37GLD

Dimensions: 38 1/2" h x 51" dia

Net Weight: 167 lbs Number of Lights: 37 Light Bulb Type: E12 x 15w Chain Included: 3 ft

# **CHANTILLY**

Inspired by classic Victorian designs, this chandelier stands out by its contoured gold glass arms, hand-painted flower accents, and cascade of crystal drops.

#### **CHANTILLY 25 LIGHT CHANDELIER**

LT-CH934-25GLD

Dimensions: 30" h x 38" dia

Net Weight: 85 lbs

Number of Lights: 25

Light Bulb Type: E12 x 15w







### **GARNIER**

Designed with layered bell drops, etched glass shades, a bright gold finish, and acrylic and crystal accents, this traditional chandelier is a guaranteed show-stopper.

#### A. GARNIER 15 LIGHT CHANDELIER

LT-CH900-15GLD

Dimensions: 44" h x 33" dia

Net Weight: 66 lbs

Number of Lights: 15

Light Bulb Type: E12 x 15w

Chain Included: 3 ft

#### **B. GARNIER 18 LIGHT CHANDELIER**

LT-CH901-18GLD

Dimensions: 42" h x 39" dia

Net Weight: 92 lbs

Number of Lights: 18

Light Bulb Type: E12 x 15w

Chain Included: 3 ft

#### C. GARNIER 7 LIGHT FLOOR LAMP

LT-FL902-7GLD
Dimensions: 69 1/2" h x 24" dia
Net Weight: 79 lbs
Number of Lights: 7
Light Bulb Type: E12 x 15w











## **GRAND CATHEDRAL**

From the ballroom to your luxury home, Grand Cathedral is chandelier to choose. Gold, glass and crystal glitter with 176 lights, illuminating any room with the perfect glow and a stunning statement.

#### **GRAND CATHEDRAL 176 LIGHT CHANDELIER**


LT-CH946-176GLD

Dimensions: 120 1/2" h x 98 3/4" dia

Net Weight: 594 lbs

Number of Lights: 176

Light Bulb Type: E12



# **GRAND VERSAILLES**

Illuminated by 45 candles, Grand Versailles features 5 tiers of glass and acrylic and a waterfall of crystal drops. Finished with soft gold and intricate detailing, this chandelier is truly a regal masterpiece.

#### **GRAND VERSAILLES 45 LIGHT CHANDELIER**

LT-CH915-45GLD

Dimensions: 66 1/4" h x 48" dia

Net Weight: 187 lbs

Number of Lights: 45

Light Bulb Type: E12 x 15w







### LA SCALA

This deluxe La Scala chandelier is set with acrylic and glass accents, delicate gold detailing, and crystals in clear or cognac, offering your home the luxury finish it deserves.



#### LA SCALA 19 LIGHT CHANDELIER

LT-CH914-19CLR
Dimensions: 39 1/2" h x 34 1/2" dia
Net Weight: 75 lbs
Number of Lights: 19
Light Bulb Type: E12 x 15w
Chain Included: 3 ft



#### LA SCALA 18 LIGHT CHANDELIER

LT-CH913-25CLR
Dimensions: 45 1/4" h x 42 1/2" dia
Net Weight: 95 lbs
Number of Lights: 25
Light Bulb Type: E12 x 15w
Chain Included: 3 ft



#### LA SCALA 19 LIGHT CHANDELIER COGNAC

LT-CH912-19CGN
Dimensions: 39 1/2" h x 34 1/2" dia
Net Weight: 75 lbs
Number of Lights: 19
Light Bulb Type: E12 x 15w
Chain Included: 3 ft



#### LA SCALA 25 LIGHT CHANDELIER COGNAC

Dimensions: 44 1/2" h x 43 1/4" dia Net Weight: 95 lbs Number of Lights: 25 Light Bulb Type: E12 x 25w Chain Included: 3 ft

LT-CH911-25CGN



# **PALACIO**

Palacio embodies elegance. With red glass detailing, cut crystal drops, beading, and silver accents, this chandelier is a beautiful centerpiece for your luxury home.

#### A. PALACIO 9 LIGHT CHANDELIER

LT-CH930-9RED

Dimensions: 26 1/2" h x 28 3/4" dia

Net Weight: 41 lbs Number of Lights: 9 Light Bulb Type: E12 x 15w

#### **B. PALACIO 19 LIGHT CHANDELIER**

LT-CH931-19RED

Dimensions: 34 3/4" h x 37 1/2" dia

Net Weight: 60 lbs Number of Lights: 19 Light Bulb Type: E12 x 15w





### PENA

Showcasing a beautiful transitional style, Pena is a glass chandelier caught inside a stylized glass frame. Clear crystal drops, candlesticks, and delicate glass embellishments complete this unique design to perfection.

#### A. PENA 6 LIGHT CHANDELIER

LT-CH920-6CLR

Dimensions: 25 1/2" h x 25 1/2" dia

Net Weight: 37 lbs

Number of Lights: 6

Light Bulb Type: E12 x 15w


Chain Included: 3 ft

#### **B. PENA 15 LIGHT CHANDELIER**

LT-CH921-15CLR

Dimensions: 33 1/2" h x 33 1/2" dia

Net Weight: 61 lbs Number of Lights: 15 Light Bulb Type: E12 x 15w Chain Included: 3 ft







## **PORTOLA**

Portola is designed with clear glass and gold accents that complement its brilliant candle glow. Shaped with curling glass arms and cut crystal drops, this chandelier offers a timeless style you won't ever let go.



#### PORTOLA 12 LIGHT CHANDELIER

LT-CH923-12SVL

Dimensions: 19" h x 32" dia Net Weight: 57 lbs Number of Lights: 12

Light Bulb Type: E12 x 15w

Chain Included: 3 ft



#### PORTOLA 12 LIGHT CHANDELIER

LT-CH924-12ABR

Dimensions: 17 3/4" h x 30 3/4" dia

Net Weight: 48 lbs Number of Lights: 12 Light Bulb Type: E12 x 15w





### **RUNDALE**

With bronze bobeches and clear glass, graceful curving arms, and cut crystal teardrops, Rundale redefines the beauty of a candelabra and invites a warm glow into your home.

#### A. RUNDALE 18 LIGHT CHANDELIER

LT-CH918-18CLR

Dimensions: 31 1/2" h x 37 3/4" dia

Net Weight: 56 lbs

Number of Lights: 18

Light Bulb Type: E12 x 15w

Chain Included: 3 ft

#### **B. RUNDALE 28 LIGHT CHANDELIER**

LT-CH919-28CLR

Dimensions: 38" h x 48" dia

Net Weight: 88 lbs

Number of Lights: 28

Light Bulb Type: E12 x 15w





# SAN MARCO

San Marco is shaped with curving opalescent arms, accented with silver, and finished with a single crystal drop. This is a glass chandelier made for the flawlessly polished home.

#### A. SAN MARCO 15 LIGHT CHANDELIER

LT-CH907-15OPL

Dimensions: 26 3/4" h x 35 1/2" dia

Net Weight: 42 lbs

Number of Lights: 15

Light Bulb Type: E12 x 15w

Chain Included: 3 ft

#### **B. SAN MARCO 21 LIGHT CHANDELIER**

LT-CH908-21OPL

Dimensions: 28" h x 41 1/2" dia

Net Weight: 62 lbs

Number of Lights: 21

Light Bulb Type: E12 x 15w









### SUMMER PALACE

Defined by drapes of crystal beads, this chandelier is the picture of classical elegance. Clear cut crystal drops brighten the edges, while intricate candles finish this design with a truly regal quality perfect for the traditional home.



#### **SUMMER PALACE 11 LIGHT CHANDELIER**

LT-CH916-11ABR

Dimensions: 35 1/2" h x 34" dia

Net Weight: 33 lbs

Number of Lights: 11

Light Bulb Type: E12 x 15w Chain Included: 3 ft





#### **SUMMER PALACE 24 LIGHT CHANDELIER**

LT-CH905-24ABR

Dimensions: 52 3/4" h x 39" dia

Net Weight: 53 lbs

Number of Lights: 24

Light Bulb Type: E12 x 15w

Chain Included: 3 ft



Net Weight: 81 lbs Number of Lights: 30

Light Bulb Type: E12 x 15w



# **TREVISO**

With cut glass, bell drops, and crystal bead drapes, Treviso is the picture of European royalty. The soft white glow completes this chandelier with a timeless elegance that promises to last the years.

#### A. TREVISO 20 LIGHT CHANDELIER

LT-CH909-20CLR

Dimensions: 44" h x 34 1/2" dia

Net Weight: 70 lbs

Number of Lights: 20

Light Bulb Type: E12 x 15w

Chain Included: 3 ft

#### **B. TREVISO 24 LIGHT CHANDELIER**

LT-CH910-24CLR

Dimensions: 48 1/2" h x 44 1/4" dia

Net Weight: 95 lbs

Number of Lights: 24

Light Bulb Type: E12 x 15w









## **VINCENNES**

The Vincennes chandelier features etched glass hurricane shades, gold accents and clear crystal beads. Delicate bell drops and gold accents complement a clear frame and crystal bead drapes.

#### **VINCENNES 40 LIGHT CHANDELIER**

LT-CH952-40GLD

Dimensions: 39 3/4" h x 73" dia

Net Weight: 210 lbs Number of Lights: 40 Light Bulb Type: E12 x 15w Chain Included: 3 ft



## **VITORIA**

Vitoria embodies the traditional chandelier styles with an alluring twist. Crafted with a clear, curving frame, chained bead drapes, and cut crystal teardrops, this smoky design is perfect for a regal home.



#### **VITORIA 6 LIGHT CHANDELIER**

LT-CH941-6SMK

Dimensions: 26 3/4" h x 25 1/4" dia

Net Weight: 29 lbs Number of Lights: 6 Light Bulb Type: E12 x 15w Chain Included: 3 ft



#### **VITORIA 8 LIGHT CHANDELIER**

LT-CH942-8SMK

Dimensions: 28 3/4" h x 28 3/4" dia

Net Weight: 24 lbs Number of Lights: 8 Light Bulb Type: E12 x 15w Chain Included: 3 ft



#### VITORIA 13 LIGHT CHANDELIER

LT-CH943-13SMK

Dimensions: 32 1/2" h x 30" dia

Net Weight: 40 lbs Number of Lights: 13 Light Bulb Type: E12 x 15w Chain Included: 3 ft






### **VLADIMIR**

Traditional and antique-inspired, Vladimir's elegant design is completed with candles, clear crystal bead drapes and cut teardrops, and silver accents.




#### **VLADIMIR 8 LIGHT CHANDELIER**

LT-CH936-8CLR
Dimensions: 24" h x 25" dia
Net Weight: 17 lbs
Number of Lights: 8
Light Bulb Type: E12 x 15w
Chain Included: 3 ft



#### **VLADIMIR 18 LIGHT CHANDELIER**

LT-CH937-18CLR
Dimensions: 26" h x 30 1/2" dia
Net Weight: 30 lbs
Number of Lights: 18
Light Bulb Type: E12 x 15w
Chain Included: 3 ft





Inspired by antique designs and jewel tones, the Winter Palace chandelier features etched glass hurricane shades, gold accents and clear crystal beads. Delicate bell drops and accents come in either red or blue.

#### A. WINTER PALACE 8 LIGHT CHANDELIER

LT-CH926-8GLD

Dimensions: 35 1/2" h x 27 1/2" dia

Net Weight: 46 lbs Number of Lights: 8 Light Bulb Type: E12 x 15w


Chain Included: 3 ft

#### B. WINTER PALACE 18 LIGHT FLOOR LAMP

LT-CH928-18GLD

Dimensions: 40 3/4 h x 39 3/4 dia

Net Weight: 94 lbs Number of Lights: 18 Light Bulb Type: E12 x 15w









### MICHAEL AMINI®

### RUSTIC

The Michael Amini collection of rustic overhead lighting offers a number of casual designs for the modern home

- High-quality materials, including hemp, wood, glass and crystal, are used across the range of selections
- · All options have adjustable chain lengths
- Select components are pre-wired for easy assembly
- · Select pieces feature dimmable lights
- Chandelier parts are packaged individually and protected with foam reinforced cartons
- · All selections are UL certified
- · All light bulbs are included
- \* Photos are not to scale





### **BEAUPORT**

With black iron frames and clear teardrop crystals, Beauport illuminates the smoky tones in your room while brightening your space with a clean glow.



#### **BEAUPORT 4 LIGHT CHANDELIER**

LT-CH953-4BLK

Dimensions: 19 3/4" h x 15 3/4" dia

Net Weight: 12 lbs
Number of Lights: 4
Light Bulb Type: E12
Chain Included: 3 ft



#### **BEAUPORT 6 LIGHT CHANDELIER**

LT-CH954-6BLK

Dimensions: 26" h x 24 1/2 " dia

Net Weight: 18 lbs Number of Lights: 6 Light Bulb Type: E12 Chain Included: 3 ft



#### **BEAUPORT 8 LIGHT CHANDELIER**

LT-CH955-8BLK

Dimensions: 26" h x 28 1/4" dia

Net Weight: 28 lbs Number of Lights: 8 Light Bulb Type: E12 Chain Included: 3 ft



### **GLOUCESTER**

A traditional crystal chandelier with an industrial twist. Featuring classic candles, looping clear crystal webs and black iron, this versatile piece pairs with luxury and casual alike.



#### **GLOUCESTER 12 LIGHT CHANDELIER**

LT-CH956-12BLK
Dimensions: 19" h x 47 1/2" w x 17" d
Net Weight: 32 lbs
Number of Lights: 12
Light Bulb Type: E12
Chain Included: 3 ft



#### **GLOUCESTER 16 LIGHT CHANDELIER**

LT-CH957-16BLK
Dimensions: 19" h x 64" w x 17" d
Net Weight: 60 lbs
Number of Lights: 16
Light Bulb Type: E12
Chain Included: 3 ft

### **RANCHERO**

Hemp ropes and bare bulbs give the classic chandelier a rustic twist, making a unique centerpiece for the casual home. The countryside is never far away, and your home has never felt more inviting.

#### **RANCHERO 6 LIGHT LED CHANDELIER**

LT-CH705-6

Dimensions: 36" h x 23 3/4" dia

Net Weight: 21 lbs Number of Lights: 6 Light Bulb Type: E26 Chain Included: 3 ft







#### AMINI.COM

8725 Rex Road, Pico Rivera, CA 90660 Phone (562) 222-2500 Fax (562) 222-2525 info@amini.com

#### Showrooms:

Las Vegas, World Market Center, C1601 High Point, IHFC C802

Contained herein are original designs that are protected by copyrights and/or design patents. The unauthorized reproduction of a copyrighted work is unlawful and subjects violators to substantial civil damages, criminal penalties, forfeiture of infringing goods, and payment of all litigation and attorney's fees. The penalties for unauthorized reproduction of a design-patented work include payment to the patent owner of damages and attorney's fees. Violations of copyrights and/or design patents can result in prosecution to the fullest extent permitted by law. Designs depicted are proprietary with AICO © All rights reserved. 0919



882945388050